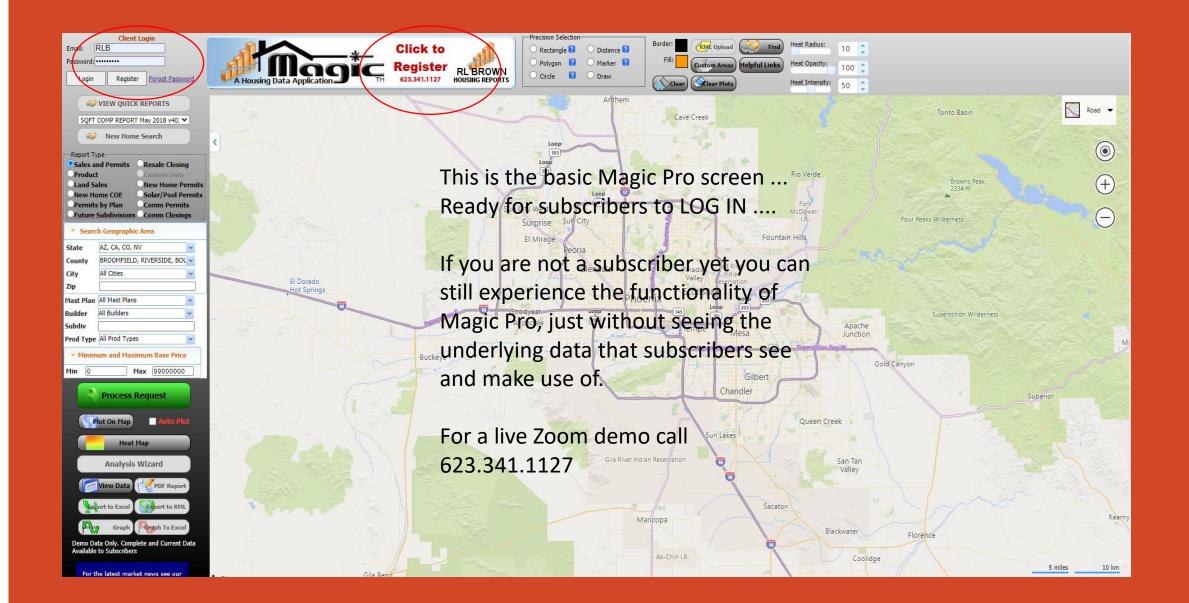
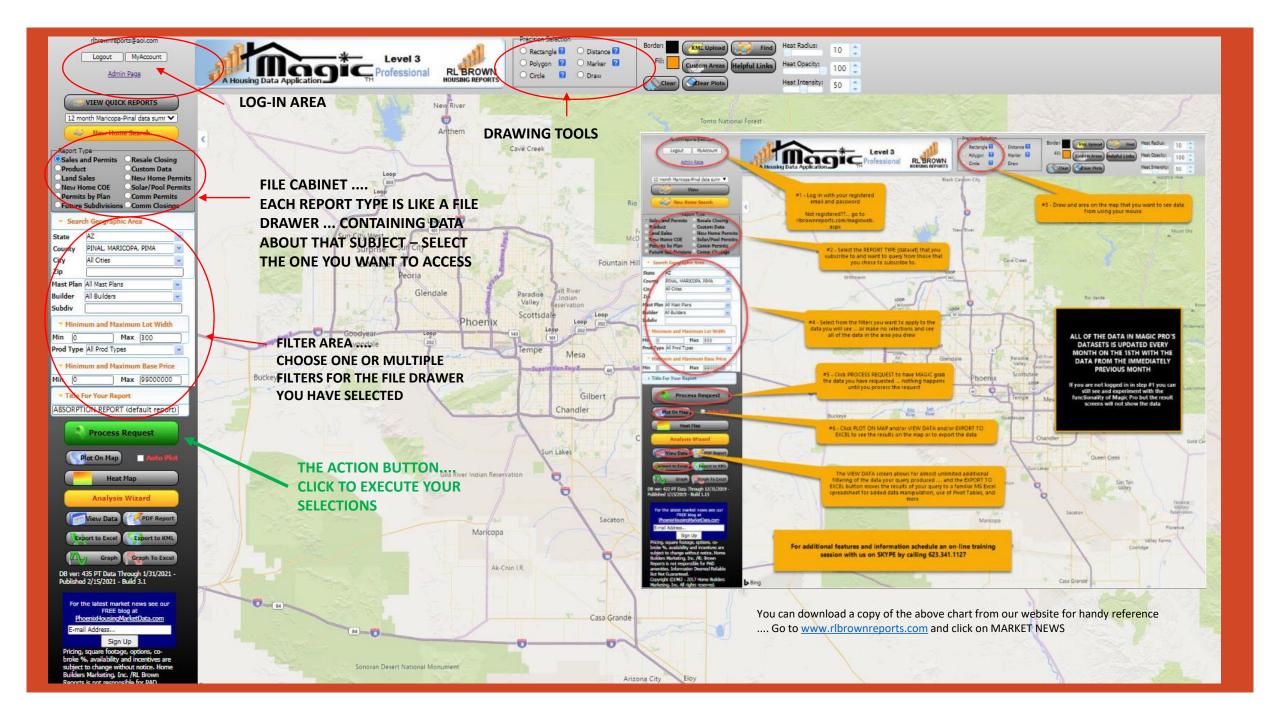
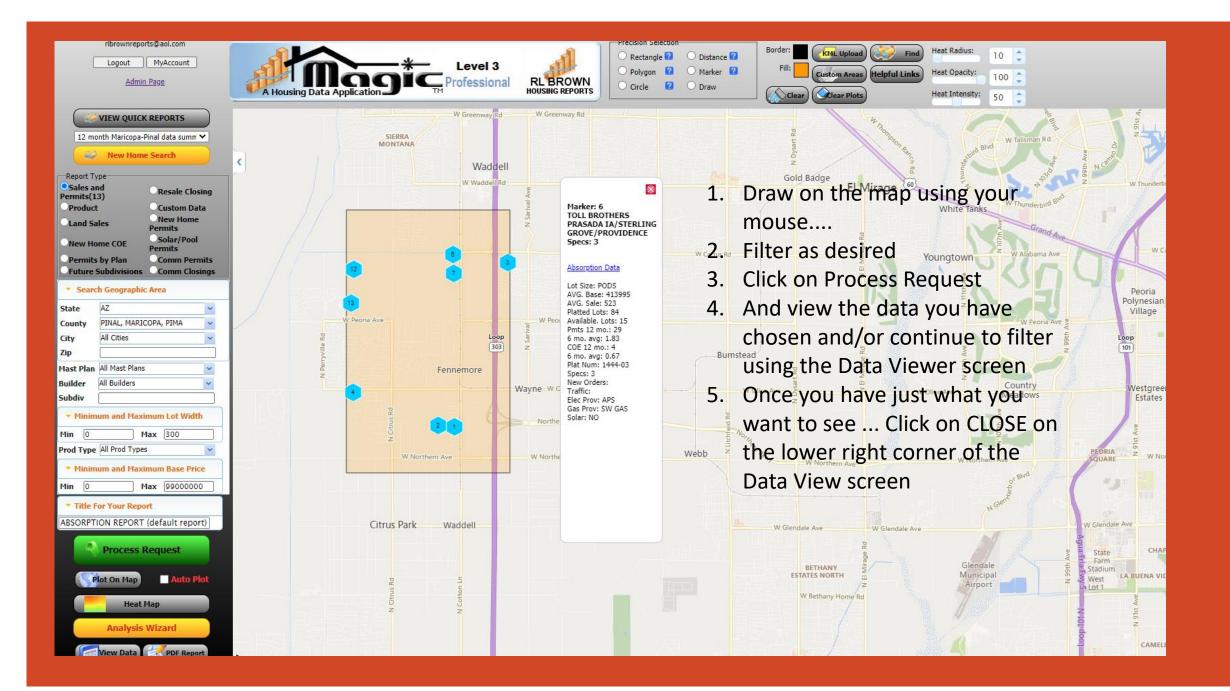
Welcome to Magic Pro

The professional-level housing research data source for Phoenix and Tucson Used by literally thousands of housing professionals in the Phoenix and Tucson areas for over 10 years including home builders, suppliers, contractors, Realtors, lenders, and others with a need for accurate, timely, and comprehensive housing market data.









rlbrownreports@aol.com Logout MyAccount Admin Page	Housing Data Applicat	-	onal H	RL BROWN	Precision Sele C Rectangle Polygon Circle	2 🖸 🕐 Distance 🛙			•		
VIEW QUICK REPORTS 12 month Maricopa-Pinal data summ Wew Home Search		W Greenway SIERRA MONTANA		W Greenway Rd		相相思思	P2 Witten		allenna	N BISE A	
Report Type Sales and Permits(13) Resale Closing		Wad		SUBID	BUILDER 🖨	SUMBUILDR 🜩	SUBDIVISN 🔶			MASTPL	nderbird Rd
Product Custom Data Land Sales Permits New Home COE Solar/Pool			N Sariv	21282 21405 21113	ELLIOTT HOMES ELLIOTT HOMES KB HOME	ELLIOTT HOMES ELLIOTT HOMES KB HOME	GRANITE VISTA 1A,B,2E,2F,2E/AVANTI/FORTE GRANITE VISTA 1D/VALENCIA SYCAMORE FARMS 12-1/2	NW NORTHERN/COTTON LN NW NORTHERN/COTTON SW CACTUS/SARIVAL	1234-13 1265-14 1247-34	GRANITE \ GRANITE \ SYCAMORE	W Sweetwater Av
Permits Permits by Plan Comm Permits Future Subdivisions Comm Closings	12	8	3	22250 22674	MERITAGE HOMES TOLL BROTHERS	MERITAGE HOMES TOLL BROTHERS TOLL BROTHERS	WHITE TANK FOOTHILLS PARCEL 17/IRONWOOD PRASADA 2P/STERLING GROVE/PASADENA	SE OLIVE/PERRYVILLE SW CACTUS/COTTON	1389-37 1444-2 1444-03	WHITE TANK F	W Cactus Rd
Search Geographic Area State AZ County PINAL, MARICOPA, PIMA	13 W Peori	Ave		22377 22376 22512	TOLL BROTHERS TOLL BROTHERS TOLL BROTHERS	TOLL BROTHERS TOLL BROTHERS	PRASADA IA/STERLING GROVE/PROVIDENCE PRASADA IB/STERLING GROVE/CHARLOTTE PRASADA ID/STERLING GROVE/ALEXANDRIA	SW CACTUS/COTTON SW CACTUS/COTTON SW CACTUS/COTTON	1444-37 1444-2	STERLING (ia vana de terres sian ge de terres ge de terres de terr
City All Cities V Zip	errywille Rd		N. Sarive	22511 22510 22199	TOLL BROTHERS TOLL BROTHERS TOLL BROTHERS	TOLL BROTHERS TOLL BROTHERS TOLL BROTHERS	PRASADA ID/STERLING GROVE/ARLINGTON PRASADA ID/STERLING GROVE/CONCORD PRASADA ID/STERLING GROVE/NAPA	SW CACTUS/COTTON SW CACTUS/COTTON SW CACTUS/COTTON	1444-2 1444-2 1444-2	STERLING (STERLING (STERLING (Peoria Program
Mast Plan All Mast Plans Builder All Builders Subdiv	d Z	Fennemore	Way	22509 /r 21652	TOLL BROTHERS WOODSIDE HOMES	TOLL BROTHERS WOODSIDE HOMES	PRASADA ID/STERLING GROVE/SONOMA ZANJERO TRAILS PHASE 2 PARCEL 13C	SW CACTUS/COTTON NE PEORIA/PERRYVILLE	1444-2 1324-4		green be wolive
Minimum and Maximum Lot Width Min Max 300 Prod Type All Prod Types Minimum and Maximum Base Price		Provide a constraint of the second se			osings by month f	or the last 12 montl	duces all of the data about the subdivisions as and the last 3 years, avg price, avg sq fo can then be further filtered to your specs s	otage, and a lot more ar	nd includes every	/ active	W Northern Ave
Min 0 Max 99000000 Title For Your Report [ABSORPTION REPORT (default report)]		Citrus Park Waddell			_			Builders:5, Subdivision	ns:13, total:13 ro	► ows/pp:50 ►	ROVEY FARMS ELM GROVE W Glendal
Process Request				Apply Filte	clear Filter	Uncheck Selected	Rows Remove Unchecked Rows	Select Columns Save F	Request Load R	Stadium	CHAPPARAL COUNTRY ESTATES
Plot On Map Auto Plot Heat Map Analysis Wizard		N Citrus Rd N Catton Ln					W Bethany: Home Rd	Airport	a a a a a a a a a a a a a a a a a a a	N 91st Ave	A VIDA P EAGLE F EMERALD POINT IMELBACK PARK 5000 feet

And you have done it

..... Filtered a massive amount of data to see just what you want and need to see, and now you can export your results to MS Excel for analysis using a Pivot Table, a graph, generate a report and share with your associates

... And you know that the data is complete, current, accurate, and was analyzed to present just what you wanted to see and share.

There are many additional features of Magic Pro and its various file drawers beyond and in addition to what we have shared in these few slides, and we would be happy to show you those features in a Zoom demo for you and your associates. For example, subscribers to the SALES AND PERMIT dataset [which we have viewed herein] have access to several comprehensive pre-formatted 2-or 3- click reports which are built-in to Magic Pro and can save hours of time.

Magic Pro includes has an automatic .xls graphing tool and a heat mapping tool plus links to aerial photography and to the local Assessor's maps.

Give us a call of 623.341.1127 for a full demo.

